
Standards Logo Use Specifications



TE-302-V1.3-2023.06.01





©2023 Textile Exchange. This publication is protected by copyright. All rights are reserved. Written permission by Textile Exchange is required for reproduction in entirety or portion.

Standards Logo Use Specifications V1.3 replaces Standards Logo Use Specifications V1.2 and is effective as of June 1, 2023. All assessments conducted after October 1, 2023 shall be conducted using Standards Logo Use Specifications V1.3.

Cover photo credit: Pearl Lung

English is the official language of *TE-302 Standards Logo Use Specifications*. In any case of inconsistency between versions, reference shall be made to the English version.

Disclaimer

Although reasonable care was taken in the preparation of this document, Textile Exchange and any other party involved in the creation of the document HEREBY STATE that the document is provided without warranty, either expressed or implied, of accuracy or fitness for purpose, AND HEREBY DISCLAIM any liability, direct or indirect, for damages or loss relating to the use of this document.

This is a voluntary procedures document and is not intended to replace the legal or regulatory requirements of any country.

Copyright

This publication is protected by copyright. Information or material from this publication may be reproduced in unaltered form for personal, non-commercial use. All other rights are reserved. Information or material from this publication may be used for the purposes of private study, research, criticism, or review permitted under the Copyright Act 1976.

Any reproduction permitted in accordance with the Copyright Act 1976 shall acknowledge *TE-302 Standards Logo Use Guide* as the source of any selected passage, extract, diagram, or other information.

TE-302 Standards Logo Use Specifications will be updated according to a revision schedule.

Document Revision History

Standards Logo Use Specifications V1.0, released October 2020 Standards Logo Use Specifications V1.1, released May 2021 Standards Logo Use Specifications V1.2, released February 2022 Standards Logo Use Specifications V1.3, released June 2023



Contents

Conter	nts	
Introdu	uction	4
Abou	ut the Standards Logo Use Specifications	
Abou	ut Textile Exchange	
Logo	Use Authorization	5
Sectio	n A - Logo Guidelines	6
A1.	Distribution and File Formats	
A2.	Size and Position	7
A3.	Placement of Allowed Language	
Sectio	n B - Approved Colors	
B1.	Color Logos	
B2.	White Logos	
B3.	Black Logos	
B4.	Grayscale Logos	
Sectio	n C - Logo Application	
C1.	General Guidelines	



Introduction

About the Standards Logo Use Specifications

The purpose of this document is to provide companies with clear guidelines for the use of all Textile Exchange Standards logos. The specifications outlined in this document are particularly relevant to graphic designers, art directors, marketing professionals, or anyone with responsibly for creating artwork for claims relating to Textile Exchange Standards.



This document supplements <u>*TE-301Standards Claims Policy*</u> and all requirements within the policy must be read and understood thoroughly before applying a Standard logo.

About Textile Exchange

Textile Exchange is a global non-profit driving positive impact on climate change across the fashion and textile industry. It guides a growing community of brands, manufacturers, and farmers towards more purposeful production from the very start of the supply chain.

Its goal is to help the industry to achieve a 45% reduction in the emissions that come from producing fibers and raw materials by 2030. To get there, it is keeping its focus holistic and interconnected, accelerating the adoption of practices that improve the state of our water, soil health, and biodiversity too.

For real change to happen, everyone needs a clear path to positive impact. That's why Textile Exchange believes that approachable, step-by-step instruction paired with collective action can change the system to make preferred materials and fibers an accessible default, mobilizing leaders through attainable strategies, proven solutions and a driven community.

At Textile Exchange, materials matter. To learn more, visit <u>TextileExchange.org</u>.



Logo Use Authorization

The Standards logos are proprietary and for any authorized use and/or display; all logo use shall conform with the guidelines described in this document.

The Textile Exchange Standards logos are the intellectual property of Textile Exchange, who reserves all rights in relation thereto. Unauthorized display, copy, and/or use of any Standard logo without prior authorization, is strictly prohibited.

Any organization that uses a Standards logo shall do so in agreement with logo use terms and conditions through Textile Exchange (in the case of registering commitments – <u>see Section A</u>) or a licensing agreement with a certification body (CB), as applicable.

Certification bodies with a valid licensing contract with Textile Exchange will sublicense the right to use the applicable Standard logo(s) upon request/approval for all assured claims (<u>Section B</u>), in compliance with the requirements in this policy.

Textile Exchange reserves the right to take legal action against any party that uses, displays, and/or copies any Standard logo without prior authorization. Incidents of unlicensed or improper use of any Standards logo(s) will be handled in accordance with <u>ASR-110 Complaints and</u> <u>Feedback Policy</u> and the terms outlined in this document.



Section A - Logo Guidelines

The below general guidelines apply to the use of all Textile Exchange Standards logos.

A1. Distribution and File Formats

- A1.1 Textile Exchange only distributes Standards logos to certification bodies that have been approved to provide certification services. Companies should contact a certification body for copies of the logo(s).
 - A1.1.1 For assured claims, organizations should contact their certification body or the certification body of their direct suppliers for copies of the relevant Standard logo. (see Section B Assured Claims in <u>TE-301</u> <u>Standards Claims Policy</u> for information on making assured claims.)
 - A1.1.2 For all other claim categories, you may obtain the relevant Standard logo by registering a commitment to a Standard(s) through the <u>online</u> registration form or through a separate agreement with Textile Exchange.
- **NOTE:** The claim approval or registration process for each claim category is described at the end of each category section in <u>TE-301 Standards Claims Policy</u>.
- A1.2 The Standard logo shall be from the original design files. The below formats are provided.
 - A1.2.1 EPS: Best for printing and high-resolution production.
 - **A1.2.2** PNG: Good for use on-screen, websites, presentations, Word documents, and other low-resolution applications.
 - A1.2.3 JPG: Same uses as a PNG, but of a lower quality and faster loading time.
- A1.3 The Textile Exchange copyright symbol shall appear on all usage of a Standard logo, with the exception of assured product-related claims, which may use the non-copyrighted logos distributed by certification bodies.







A2. Size and Position

- A2.1 The Standard logo and all wording therein shall be of a size large enough to be clear and legible.
 - **A2.1.1** The OCS, RCS, RDS, RWS, RMS, and RAS logos shall not be less than 10 mm or 0.39 inches in diameter.
 - A2.1.2 The GRS and CCS logos shall not be less than 15 mm or 0.59 inches in diameter. (Note: Diagram below is not shown to scale)



A2.2 Adequate space of approximately 20% of the width of the mark shall be left around the logo. The logo shall not overlap with any other logos or text.



- A2.3 Fonts for text claims accompanying the logo shall be clear and legible, and set to an appropriate size for the place that it is printed (e.g. labels, hangtags).
- A2.4 The Standard logo shall be kept at a reasonable distance from any other logo, image, statement, or claim that does not refer to the Standard.



See examples:AllowedNot Allowed (quality claim is not associated with the Responsible Wool Standard)Image: Construction of the construction of th

- A2.5 Standard logo stencils for the RAF standards (RWS, RMS, and RAS) may be used on bags or bales used to carry certified raw material only (e.g. wool bales, bags of down). Certified organizations shall contact their certification body to obtain the associated standard logo stencil files. Please see C1.3.1 for more details on the use of stencils.
- A2.6 The URL for the relevant Standard or <u>TextileExchange.org/Standards</u> shall be embedded (i.e. added as a hyperlink) in the image of all digital uses of the Standard logo(s).
 - A2.6.1 An organization may embed a link to a company webpage with content related to the relevant Standard, provided the URL for the relevant Standard appears somewhere on that webpage.

A3. Placement of Allowed Language

- **A3.1** The allowed language shall be kept at a reasonable distance from other product or content claims that do not refer to the Standard.
- A3.2 Where logo use is permitted, the allowed language shall appear near the relevant Standard logo. Recommended placement of the allowed language is directly below or to the side of the logo.



NOTE: In some instances of product-related claims, the allowed language may be permitted to appear in a different location from the logo. (see B3.11.1 and B3.12 in <u>*TE-301 Standards Claims Policy*</u>)

Examples of Placement of Allowed Language: Β. Α. The outer shell of this raincoat contains 85% RCS certified recycled polyester. Certified by ABC Cert 12345678 100% RWS Wool Certified by ABC Cert 12345678 D. C. We are certified to the GRS, which certifies Global Recycled Standard recycled material from ABC Brand is committed to sourcing the source to final 100% of our down from RDS certified product. sources by 2025.

In the above examples: A. is a product-related claim, B. is a product-related claim, C. is a claim by certified organizations, and D. is a corporate commitment claim.



Section B - Approved Colors

All Textile Exchange Standard logos come in color, black, white, and grayscale versions for different applications.

B1. Color Logos



Color	Pantone	СМҮК	RGB	Hex
Blue	4152 C	96,66,12,0	17,86,151	115697
Dark Gray	446 C	0,0,0,85	65,65,67	424143
Mid Gray	4278 C	0,0,0,60	127,130,133	7F8285
Light Gray	663 C	0,0,0,12	234,234,234	EAEAEA



	Color	Pantone	СМҮК	RGB	Hex
	Green	2418 C	86,16,100,3	10,142,57	0A8E39
	Warm Gray	4287 C	0,10,0,85	72,68,68	4A4545
	White	n/a	0,0,0,0	255,255,255	FFFFF





Color	Pantone	СМҮК	RGB	Hex
Teal	2231 C	100,0,31,23	0,130,148	008294
Warm Gray	4287 C	0,10,0,85	72,68,68	4A4545
White	n/a	0,0,0,0	255,255,255	FFFFF



Color	Pantone	СМҮК	RGB	Hex
Teal	2231 C	100,0,31,23	0,130,148	008294
Light Teal	630 C	57,0,15,0	110,194,216	6EC2D8
Black	Black 6 C	0,0,0,100	3,4,5	030304



Color	Pantone	СМҮК	RGB	Hex
Light Blue	2202 C	80,12,0,0	0,164,222	00A4DE
White	n/a	0,0,0,0	255,255,255	FFFFF






Standard	Color	Pantone	СМҮК	RGB	Hex
RMS &	Dark Blue	3581 C	100,89,22,8	37,52,115	253473
RWS	White	n/a	0,0,0,0	255,255,255	FFFFF

NOTE: The color versions of the circular Standards logos (OCS 100, OCS Blended, RCS 100, RCS Blended, RDS, RWS, RMS, and RAS) do not have transparent backgrounds.

B2. White Logos




Standard	Color	Pantone	СМҮК	RGB	Hex
All	White	n/a	0,0,0,0	255,255,255	FFFFF

NOTE: The white versions of the circular Standards logos (OCS 100, OCS Blended, RCS 100, RCS Blended, RDS, RWS, RMS, and RAS) have transparent backgrounds.



B3. Black Logos



NOTE: The black versions of the circular Standards logos (OCS 100, OCS Blended, RCS 100, RCS Blended, RDS, RWS, RMS, and RAS) do not have transparent backgrounds.

B4. Grayscale Logos



*	Dark Gray	446 C	0,0,0,85	65,65,67	424143
All**	Mid Gray	4278 C	0,0,0,60	127,130,133	7F8285
CCS only	Light Gray	663 C	0,0,0,12	234,234,234	EAEAEA



*Dark Gray is used for GRS, OCS 100, OCS Blended, RCS 100, RCS Blended, and CCS only **RDS, RMS, RWS, and RAS use Mid Gray only

NOTE: The grey versions of the circular Standards logos (OCS 100, OCS Blended, RCS 100, RCS Blended, RDS, RWS, RMS, and RAS) do not have transparent backgrounds.



Section C - Logo Application

C1. General Guidelines

- **C1.1** The appropriate logo color shall be used for the background it is applied to.
 - **C1.1.1** Whenever possible, the color version of the relevant Standard logo should be used.
 - **C1.1.2** When applying over a darker background, the white version of the relevant Standard logo should be used.
- **NOTE:** The white Standard logo is reversed out (transparent) to increase contrast with the background behind it.
 - **C1.1.3** When color printing is not available, the grayscale, black, or white versions of the relevant Standard logo may be used.
 - **C1.1.4** When only black and white or single-color printing is available, the black or white versions of the relevant Standard logo may be used.
- **C1.2** Standards logos shall be applied to backgrounds with sufficient contrast for optimal visibility. Any color background may be used, provided there is sufficient contrast.



NOTE: Special precautions should be taken when applying the CCS or GRS logos as they may blend into the background more easily.





- **C1.3** Standards logos shall not be modified in any manner (e.g. change approved colors, add transparency to the inside of non-white logos, skew or distort the logo).
 - **C1.3.1** When applying a Standard logo as a stencil, slight modification and transparency is permitted with single color logos (RWS, RMS, RAS, or RDS), all white logos, or all black logos. Please contact <u>Claims@TextileExchange.org</u> for more instructions on using stencils.
- **NOTE:** Certified organizations shall contact their certification body to obtain the associated standard logo stencil files.
 - **C1.3.2** In cases where a Standard logo is permanently affixed to the inside of a product (e.g. sewn-in or heat transferred labels), and use of the approved logo colors is not possible due to printing limitations or technical issues, slight color modification of the logo may be permitted on a case-by-case basis at the discretion of the certification body and/or Textile Exchange.





